

Doosan Infracore

## Generator Engine

# D34

Frequency	Rpm	Gross Engine Output Standby / Prime kWm (ps)	Net Engine Output Standby / Prime kWm (ps)	Emission
50 Hz	1500	78(104) / 70(94)	75(100) / 67(90)	Stage V (DOC+DPF)
60 Hz	1800	92(124) / 83(112)	88(118) / 79(105)	Tier 4 Final (DOC only)



General Engine D	ata
<ul> <li>Engine Type</li> </ul>	In-line, 4-cycle
Number of cylinders	4
<ul> <li>Displacement</li> </ul>	3.409 liter
• Bore x Stroke	98 x 113 mm
<ul> <li>Compression ratio</li> </ul>	18.0 : 1
<ul> <li>Firing order</li> </ul>	1 - 3 - 4 - 2
<ul> <li>Aspiration</li> </ul>	Turbocharged and air-to-air aftercooled
Combustion System	Direct injection
<ul> <li>Rotation</li> </ul>	Counter clockwise viewed from Flywheel
• Clutch	SAE#3 - 11/5" / SAE#4 - 10" (SAE J620)
<ul> <li>Dry weight</li> </ul>	464 kg (with aftertreatment)
	564 kg (with popwerpack)
<ul> <li>Valve System Type</li> </ul>	Over head valve
Number of Valves	Intake 2, exhaust 2 per cylinder
	Hydraulic Valve Lash Adjust

Engineering Data	
Water flow	75 liters/min @1,500 rpm
	90 liters/min @1,800 rpm
<ul> <li>Heat rejection</li> </ul>	
- to coolant	11.3 kcal/sec @1,500 rpm
	12.9 kcal/sec @1,800 rpm
- to CAC	2.7 kcal/sec @1,500 rpm
	3.6 kcal/sec @1,800 rpm
• Air flow	5,210 liter/min @1,500 rpm
	6,150 liter/min @1,800 rpm
• Exhaust gas temp	750 °C↓ @1,500 rpm & 1800 rpm
Max. permission restrictions	
- Intake system	3.0 kPa clean filter
	6.5 kPa dirty filter
- Exhaust system	50 kPa max.

12V x 110A
Built-in type IC regulator
12V x 2.5kW
12V
100 Ah, 750CCA (recommended)
Glow plug

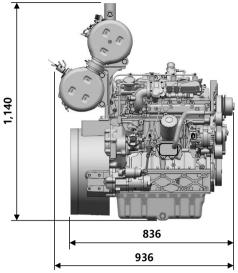
Fuel System	
<ul> <li>Injection pump</li> </ul>	Bosch Common-rail Pump
Governor	Controlled by ECU
• Fuel filter	Full flow, cartridge type
Used fuel	Diesel fuel only
Diesel consuption	204 g/kWh @1,500 rpm
	206 g/kWh @1,800 rpm
DEF Consumption	7~8% of Diesel consumption

Cooling System	
<ul> <li>Cooling method</li> </ul>	Fresh water forced circulation
Water capacity	4.7 liter (engine only)
	12.1 liter (with powerpack)
Water pump	Centrifugal type driven by belt
Cooling fan	Blower type, Ø460 (ATB 52°C)
Water temperature	110°C (max.)

Lubrication System	
• Oil filter	Full flow, cartridge type
<ul> <li>Oil pan capacity</li> </ul>	High level 12.6 liters
	Low level 6.0 liters
Angularity limit	35 deg all around
<ul> <li>Lubrication oil</li> </ul>	10W30/40(API CJ-4 / ACEA E6, E9)
<ul> <li>Maximum oil temp</li> </ul>	135℃ at main oil gallery
Lub oil pressure	Idle Speed : Min 100 kPa

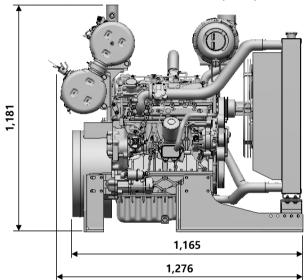
Engine Dimension


• Dimension (L×W×H) 936 × 744 × 1,140 mm (engine only)





• Dimension (L×W×H) 1,276 × 790 × 1,181 mm (with power pack)





### **Ratings Definitions**

The power ratings of Emergency Standby and Prime are in accordance with ISO 8528. Fuel Stop power in accordance with ISO 3046.

Electric power (kWe) must be considered cooling fan loss, alternator efficiency, altitude derating and ambient temperature.

**STANDBY POWER RATING** is applicable for supplying emergency power for the duration of the utility power outage. No overload capability is available for this rating. A standby rated engine should be sized for a maximum of an 80% average load factor and 200 hours of operation per year. This includes less than 25 hours per year at the Standby Power rating.

**PRIME POWER RATING** is available for an unlimited number of hours per year in variable load application. Variable load should not exceed a 70% average of the Prime Power rating during any operating period of 24 hours. The Total operating time at 100% Prime Power shall not exceed 500 hours per year. A 10% overload capability is available for a period of 1 hour withing a 12 hour period of operation. Total operating time at the 10% overload power shall not exceed 25 hours per year.

Conversion Table			
in. = mm x 0.0394	hp = PS x 0.98635	kW = 0.2388 kcal/s	
$PS = kW \times 1.3596$	$lb = kg \times 2.20462$	$Ib/PS.h = g/kW.h \times 0.00162$	
psi = kg/cm2 x 14.2233	lb/ft = N.m x 0.737	cfm = m3/min x 35.336	
in3 = lit. x 61.02	U.S. gal = lit. x 0.264		

#### Doosan Infracore Co., Ltd.

28th Floor, Doosan Tower, 275, Jangchungdan-ro, Jung-gu, Seoul, Republic of Korea (04563)

Tel: +82 2 3398 8893 / Fax: +82 2 3398 8898

#### E-mail : enginesales@doosan.com

Website : www.doosaninfracore.com

\*\*Specifications are subject to change without prior notice.